Panel Actuators and Indicators Type PB Flush Round Push Buttons









Product description

Pushbutton switches are mechanical switches that are pushed down to open or to close the electric contacts. They are mostly used to start/stop electric circuits or

devices like lamps, motors, etc.

They should be ordered in parts (operator + holder + contact block) and installed in an enclosure.

Approvals







Types

F = Flush round

IF = Illuminated¹ flush round

Colours

R = RedW = Clear/White

B = Blue

K = Black

Y = Yellow G = Green

• Ø 22mm (Ø0.87") Standard and bezel style

- Ø 30mm (Ø1.18") Flush style
- Self-hold or spring return
- Button colour choice
- Illuminated version made by LED
- cULus and CE
- IEC/EN 60947-5-1, UL 508, IEC/EN 60073, IEC/EN 60529

Ordering key	PB 225 IF O R		
Series			
Dimension and Style Type			
Action ————————————————————————————————————			

Dimensions and styles

22S = Ø22mm (Ø0.87") Standard style **22B** = Ø22mm (Ø0.87") Bezel style **30F** = Ø30mm (Ø1.18") Flush style

Actions

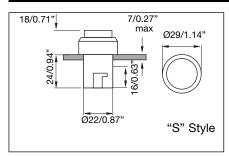
0 = Spring return

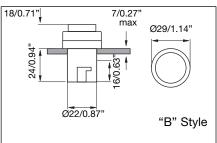
1 = Maintained

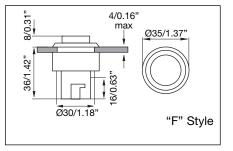
General data

Peripheral of actuator	AL
Actuator	Pa
Mechanical life	≥3 x 10 ⁶ cycles
Operating temperature	-25 to +70°C (-13 to +158°F)
Storage temperature	-30 to +80°C (-22 to +176°F)
Degree of protection	IP 65

Dimensions - Push Buttons mm/inches







¹ = Light function is obtained by the lamp element pg.19



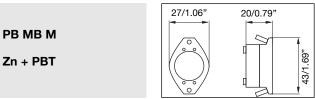
Holders



Holder type "M"

Code

Material

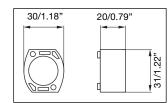




Holder type "P"

Code

Material





Holder type "N"

Code

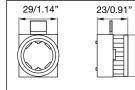
Material



PC

PB MB P

PBT



42/1.65"

Lamp Element



Ordering key

PALAMP R 220A

		1	1
Туре ———			
Colour ———			
Voltage ——			_

Approvals







Colours

 $\mathbf{R} = \text{Red}$

Y = Yellow

W = Clear/White **B** = Blue

G = Green

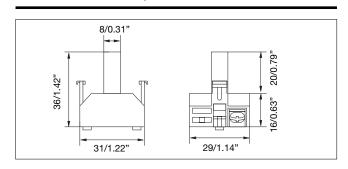
Voltage

06	= 6VAC/DC	110 = 110VAC/DC
12	= 12VAC/DC	220D = 220VDC
24	= 24VAC/DC	220A = 220VAC
48	= 48VAC/DC	380A = 380VAC

Technical data

Rated imp. withstand voltage U _{imp}	2500VAC 50Hz 1min.
Rated insulation Voltage U _i	500VAC
Allowable voltage fluctuation	±20%
Continuous operating life	≥100.000h
Ultrahigh brightness	≥100cd/m² (≥9.29ftc)
Applying frequency	50-60Hz
Current consumption (AC/DC)	≤18mA
Operating temperature	-25 to +70°C (-13 to +158°F)
Storage temperature	-30 to +80°C (-22 to +176°F)

Dimensions mm/inches



Panel Actuators and Indicators Type PA2 Contact Block





- High switching power
- Double switch
- Industrial applications
- 10A switching capacity
- Up to 500VAC
- Modular mounting (up to 3 elements)
- Screw terminals
- High reliability
- cULus and CE
- IEC/EN 60947-5-1, IEC/EN 60947-5-5, UL 508

Product description

Switching element equipped with two independent elements. Available in different switching configurations. Pole and throw configurations can be single

pole single throw (SPST) or double pole single throw (DPST).

Elements can be snapped to each other on the bottom, up to 3.

Ordering key

PA 2 110 / 1

2 = Slow action with forced opening
NC contact)

Approvals







Terminals

Screw terminals

Max. section sigle-core wire Max. section stranded wire Copper conductor wire Terminal tightening torque 2 x 2.5mm² (0.004sq.inch) 2 x 1.5mm² (0.002sq.inch) 14 AWG 1.2Nm (10.6in.lb.)

Technical data

Contact resistance	≤50m Ω
Travel	5.8 ± 0.2mm (2.28" ± 0.08")
Rated insulation Voltage U _i	660VAC/DC (acc. to IEC 60947-5-1) 600VAC/DC (acc. to UL508)
Rated imp. withstand voltage U _{imp}	2500VAC 50Hz 1min.
Minimum switching power Min Current	100mA
Min Voltage	24V
Switch housing	PC
Contact parts	Cu
Contact material	
Standard	Hard silver
Optional	Gold/silver
Optional for aggressive atmospheres	Silver/palladium
Operating temperature	-25 to +70°C (-13 to +158°F)
Storage temperature	-30 to +80°C (-22 to +176°F)

Contact code

200
020
010
100
110

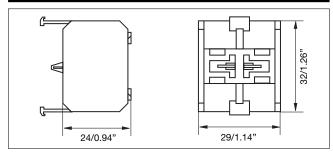
Contact characteristics

10A @ 25	50VAC	
	AC15	DC13
@ 24V	10A	6A
@ 110V	8A	1A
@ 220V	6A	0.5A
@ 380V	4A	-
@ 500V	2.5A	-
10A (A60	0) 5A (B600)
2.5A (Q60	00/Q300)	
	A600	B600
@ 120V	6A	3A
@ 240V	3A	1.5A
@ 480V	1.5A	0.75A
@ 600V	1.2A	0.6A
	Q600	Q300
@ 125V	0.55A	0.55A
@ 250V	0.27A	0.27A
@ 480V	0.10A	-
@ 600V	0.10A	-
	@ 24V @ 110V @ 220V @ 380V @ 500V 10A (A60 2.5A (Q60 @ 120V @ 240V @ 480V @ 600V @ 125V @ 250V @ 480V	@ 24V 10A @ 110V 8A @ 220V 6A @ 380V 4A @ 500V 2.5A 10A (A600) 5A (2.5A (Q600/Q300)

Wiring diagram

2NO	13 23	2NC \(\bigc\) \(\big	1NC \(\int_{12}^{11} \)
1NO	13 \ 14	1NO+1NC \ \ \ \ \ \ \ \ \ \ \ \ \ \ \ \ \ \ \	

Dimensions mm/inches





Assembling and Mounting

It come easy to get a complete product. Just to choose the operator, the holder, the lamp element if illuminated function is required and the contact block (up to 3).















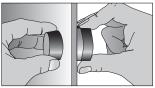



Operator Holder Lamp element

Contact block

Bezel Push Button with LED and 1NO+1NC

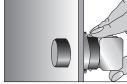
To install it, the only tool needed is a screwdriver. The same used to wiring the contact block can be used to fix the push-button.







The holder will be secured at the back by two screws or nut.



The contact block is snapped on.

Accessories for Panel Actuators

	Sealing cover IP67			
	Always on the head of operators, waterproof and dust, IP67.	Silicon rubber		PA SEAL COV
7	Shield			
5	Always on the head of button, prevent strike and mistaking operation.	Stainless steel		PA PB SHIELD
	Protection cover			
	Always on the head of button, prevent strike and mistaking operation. Lockable.	PC		PA PB COV
	Terminal shield			
	Installed behind the wiring screws of the contact block to avoid electric shock.	PC		PA 2 SHIELD
	Mounting ring Ø22mm (0.87")			
	Installed on plastic panel to strengthen mounting.	FE		PA MR 22
	Mounting ring Ø25mm (0.98")			
	When the mounting hole is Ø25mm (0.98"), it should be add to the panel.	FE		PA MR 25
	Front bezel set Ø30mm (1.18")			
	For Ø30mm (1.18") panel hole, to have a thinner effect.	AL		PA FBZL 30
	Label frame			
	Hang it on the push button or pilot light, for symbol or text explanation.	PC	10mm/0.39" 18mm/0.71"	PA LBF 11 PA LBF 18
164 1	Warning plate			
	For emergency stop push buttons. Thickness 1.5mm/0.059"	ABS	Ø60mm/Ø2.36" Ø90mm/Ø3.54"	PA WP 6 PA WP 9
	Yellow protection ring			
	To protect button and to prevent strike or mistaking operation.	ABS Rubber	Ø40mm/Ø1.57" Ø60mm/Ø2.36"	PA YPR 4 PA YPR 6
	Panel hole cap Ø22mm (0.87")			

For blocking up prepared or useless holes

on the panels.

ABS

PA PHC 22